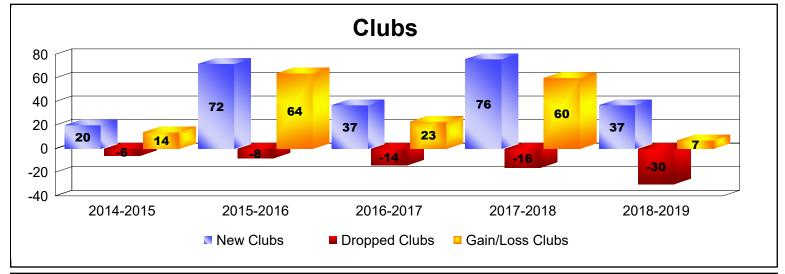
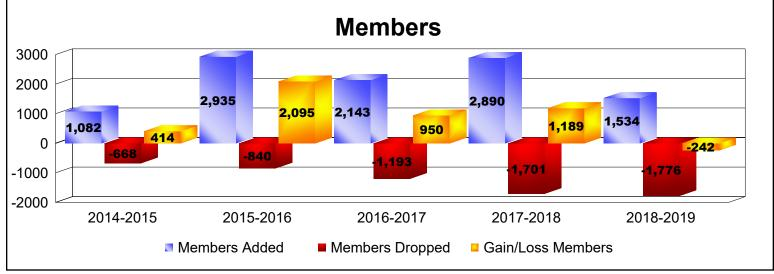
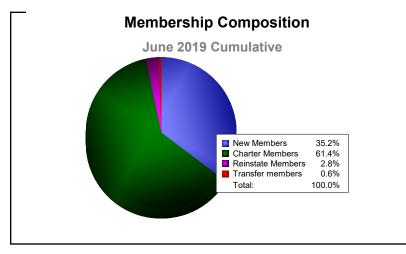
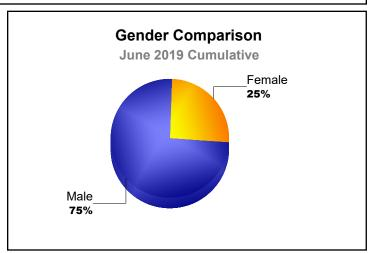
District 325B2 As of June 2019 Cumulative

Year	New Clubs	Dropped Clubs	Gain/ Loss Clubs	New Members	Charter Members	Reinstate Members	Transfer Members	Total Member Added	Total Members Dropped	Gain/ Loss Members
2014-2015	20	-6	14	594	459	24	5	1082	-668	414
2015-2016	72	-8	64	946	1963	20	6	2935	-840	2095
2016-2017	37	-14	23	1161	941	35	6	2143	-1193	950
2017-2018	76	-16	60	1003	1831	46	10	2890	-1701	1189
2018-2019	37	-30	7	540	942	43	9	1534	-1776	-242
Average	48	-15	34	849	1227	34	7	2117	-1236	881









MBR0065 Page 1 of 1 10/23/2019 1:29:20PM